VITARA HYBRID









Best of both worlds

Nothing beats the feeling of freedom when you're on the run in the lowemitting Vitara Hybrid. Sporting a 1.4L BoosterJet Turbo engine with 48V SHVS hybrid system (Smart Hybrid Vehicle by Suzuki), this ingenious SUV is at the ready, delivering skilful performance in the city, effortless open road cruising, and plenty of off-road muscle when you need it.

As a self-charging hybrid, there's no need to worry about plugging in overnight, and thanks to Suzuki's unmatched engine expertise, it has all the performance and power of an SUV with the fuel efficiency you'd expect from a compact car.

ENGINE AUTO STOP-START

When you are stationary and idling, such as at traffic lights, the engine automatically stops, saving you fuel as the ISG powers the electrical systems. To get going, the ISG functions as a starter motor when you press the accelerator, silently and smoothly restarting the engine.

TORQUE ASSIST

Torque-fill control in the Vitara Hybrid strengthens acceleration response by instantly adding torque from the electric motor to the engine torque to compensate for engine response delays. While torque boost smooths acceleration by adding torque from the electric motor until the turbocharging kicks in.


48V SHVS HYBRID SYSTEM

The new 48V SHVS hybrid system consists of an Integrated Starter Generator (ISG) with electric motor function, 48V Lithium-ion battery and 48-12V DC/DC converter. The ISG assists the engine on take-off and acceleration, reducing fuel consumption and lowering emissions. When decelerating, the ISG uses the braking energy to efficiently recharge the Vitara Hybrid's battery. While cruising, the ISG helps power all of the additional electrical components and systems, like air conditioning, safety features, and smartphone connectivity.

1.4L BOOSTERJET TURBO

The advanced BoosterJet direct-injection turbo engine maximises torque in the low engine rev range, whilst enhancing fuel efficiency by optimising control of the amount, timing and pressure of injected fuel in direct fuel injection. This delivers outstanding performance and fuel economy.

Power: 95 kW Torque: 235 Nm
Fuel: 5.0-6.0 L/100 km 3P-WLTP conversion





Steal the spotlight

Quietly confident with a hint of intrigue, the new Vitara Hybrid has an abundance of SUV style. Effortlessly drawing a crowd, its polished curves hide its playful personality and resourceful practicality. Take notice of its unique precision-cut alloys, bold grille design, sleek LED lighting system, and tinted privacy glass. With looks this good, everyone will be following your lead.













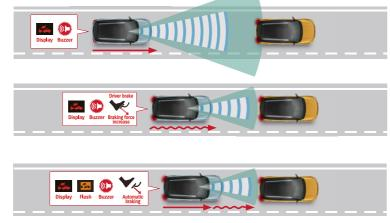


Advanced Forward Detection System

Suzuki's Advanced Forward Detection System employs a state-ofthe-art monocular camera, laser sensor, and millimetre wave radar with the aim of assisting the driver to avoid a collision or helping to mitigate damage from a collision.*

DUAL SENSOR BRAKE SUPPORT (DSBS)

Vitara Hybrid's monocular camera 'sees' mid-to long distance and can detect pedestrians. It also has a laser sensor for short-distances and at night. Using information from these sensors it can detect a potential collision and act accordingly.



Standard and optional equipment available may vary from time to time.

*Please do not rely on the Advanced Forward Detection System. It is only an aid and the ability to detect obstacles and lanes, and control the vehicle is limited. Always drive safely.

LANE DEPARTURE WARNING AND PREVENTION

At 60 km/h or faster, Vitara Hybrid predicts your course and if you drift, vibrates the steering wheel and gives a visual warning. If unintentional lane departure is likely, it automatically assists the driver via the electric power steering system to keep the vehicle in its lane.

WEAVING ALERT

This system calculates your driving pattern and issues audio and visual warnings if it detects you're 'wandering' due to driver fatigue, for example.

ADAPTIVE CRUISE CONTROL WITH STOP & GO

The adaptive cruise control system uses millimetrewave radar to automatically maintain your following distance depending on the setting selected and vehicle speed. The stop & go function can detect if traffic has come to a stop and will automatically bring the vehicle to a halt. Once traffic starts moving again, the system will resume its previous speed and maintain a safe distance from the vehicle in front.*

BLIND SPOT MONITOR

Changing lanes at speeds above 15 km/h is made safer by two rear mounted side radar sensors capable of detecting vehicles located in or approaching the rear blind spots on either side of the vehicle. When a vehicle is detected a warning LED icon is illuminated in the exterior mirror. If you indicate to change lanes, a flashing LED icon is accompanied by a warning sound alert.

PARKING SENSORS

Parking is safer and easier with ultrasonic sensors in the front and rear bumpers that detect obstacles and send you a warning you can both see and hear (JLX).

REAR CROSS TRAFFIC ALERT

This feature allows you to manoeuvre safely out of parking spaces where vision is obscured, up to speeds of 8 km/h. Using two rear mounted side radar sensors, it gives you a visual and audio alert when it detects vehicles approaching from either sides.





Escape the suburbs

Let every trip be the ride of your life! Get out of town and head to the hills in the new all-wheel drive Vitara Hybrid. With its intuitive ALLGRIP technology and four selectable modes, you can easily maximise the performance of the transmission, engine and safety systems depending on the road surfaces and driving conditions you face. On steep descents, engage the hill-descent control (JLX AWD) to automatically apply the brakes, so you can focus on the steering. Before you know it, you'll be navigating the back roads and trails with the sure-footed confidence of a skilled professional.



AUTO

Prioritises fuel economy in typical driving conditions and automatically switches to 4WD when it detects slippage.




SNOW

Optimal for snowy, unpaved and other slippery surfaces, the traction is enhanced during acceleration to give stability and control.



SPORT

Improves cornering performance and engine response by optimizing the accelerator and torque characteristics.



LOCK

For getting out of snow, mud, or sand, more torque is distributed to the rear wheels, while ESP and other control technologies are optimised to free the car.



Raise your profile

With places to go and people to see, make a statement about who you are in your Vitara Hybrid. Continue your exterior colour scheme inside the car with a selection of matching interior trims. Take the adventure up a notch and add roof racks and a bike or snowboard attachment. Or look after your investment with accessories designed to protect from the day-to-day hazards of wear and tear.

ACCESSORIES

For the current range of optional accessories, go to suzuki.co.nz/ vitara-hybrid or discuss with your local Suzuki dealership.











Equipment and specifications


JX JLX JLX



| INFOTAINMENT | | 2WD | 2WD | AWD |
|-----------------------|--|-----|-----|-----|
| Touchscreen infotai | nment system | • | • | • |
| Satellite navigation | | • | • | • |
| Four speaker tuner/ | SD | • | - | - |
| Six speaker tuner/S | D | - | • | • |
| Bluetooth® | | • | • | • |
| Apple CarPlay® and | Android Auto™ | • | • | • |
| USB input | | • | • | • |
| INSTRUMENT PAI | NEL | | | |
| Tachometer | | • | • | • |
| Information display | 4.2-inch colour LCD | • | • | • |
| | Digital clock | • | • | • |
| | Outside temperature gauge | • | • | • |
| | Fuel consumption (instant, average, range) | • | • | • |
| | Engine performance screens | • | • | • |
| | Hybrid battery status | • | • | • |
| | Tyre pressure monitor | • | • | • |
| | Oil change reminder | • | • | • |
| | Gear position indicator (auto) | - | • | • |
| | ALLGRIP driving mode indicator | - | - | • |
| Lights-on and key re | eminder | • | • | • |
| Door-ajar warning in | ndicator | • | • | • |
| Seatbelt reminder for | or all seating positions | • | • | • |
| INTERIOR | | | | |
| Climate air condition | ning with pollen filter | • | • | • |

| INTERIOR | | | | |
|----------------------|---|---|---|---|
| Climate air condit | ioning with pollen filter | • | • | • |
| Entry and start | Remote with hazard answer-back | • | - | - |
| | Keyless entry and push-button start | - | • | • |
| Steering wheel | Leather covered | • | • | • |
| | Cruise, speed limiter, phone, audio controls | • | • | • |
| | Tilt adjustable | • | • | • |
| | Telescopic adjustable | • | • | • |
| | Paddle shifters | - | • | • |
| ALLGRIP 4-mode | driving dial | - | - | • |
| Driver's side seat | height adjuster | • | • | • |
| 60:40 split-folding | g rear seats | • | • | • |
| Adjustable head r | estraints x 5 | • | • | • |
| Silver interior garr | nishes | • | • | • |
| Seat upholstery | Fabric with contrast stitching | • | - | - |
| | Suede and synthetic leather with contrast stitching | - | • | • |
| Cabin lights | Front map, footwell, glovebox | • | • | • |
| | Centre cabin, lower box, vanity mirrors | • | • | • |
| Adjustable centre | armrest with console box | • | • | • |
| Front door storage | e pockets and armrests | • | • | • |
| Drink holders x 4 | front, 2 rear | • | • | • |
| Removable lugga | ge board | • | • | • |
| Removable lugga | ge area cover | • | • | • |
| Luggage area ligh | nt | • | • | • |
| 12 V accessory so | cket x 1 front, 1 rear | • | • | • |







JLX: Suede and synthetic leather interior

| EXTERIOR | | JX 2WD | JLX 2WD | JLX AWD |
|--|---|-----------|------------|------------|
| Styling | Chrome front grille | • | • | • |
| | Chrome front bumper garnish | • | • | • |
| | Wheel arch and lower body mouldings | • | • | • |
| | Silver roof rails | • | • | • |
| Privacy glass (rear passenger and hatch) | | • | • | • |
| Wheels | 17-inch grey alloys | • | - | - |
| | 17-inch polished face alloys | - | • | • |
| | Temporary spare wheel | • | • | • |
| Headlamps | LED with multi-reflector | • | • | • |
| | Blue accent headlamps | • | • | • |
| | Auto light-sensing | • | • | • |
| | Auto levelling | • | • | • |
| | LED daytime running lamps | • | • | • |
| Front fog lamps | | • | • | • |
| Rear LED combination lamps | | • | • | • |
| Rear fog lamp | | • | • | • |
| Door mirrors | Electrically adjustable | • | • | • |
| | Electrically folding with signal lamps | - | • | • |
| | Heated | • | • | • |
| | Blind spot indicator | • | • | • |
| Windscreen wipers | 2-speed, variable intermittent, washer | • | • | • |
| | Auto rain-sensing | • | • | • |
| | Rear wiper with intermittent and washer | • | • | • |
| SAFETY AND SECURITY | | | | |
| 5 year extensive warranty programme | | • | • | • |
| 5 year roadside assistance | | • | • | • |
| Adaptive cruise control with stop & go | | • | • | • |

| near type: that intermittent and trasher | _ | | |
|--|---|---|---|
| SAFETY AND SECURITY | | | |
| 5 year extensive warranty programme | • | • | • |
| 5 year roadside assistance | | • | • |
| Adaptive cruise control with stop & go | | • | • |
| Dual Sensor Brake Support | | • | • |
| Lane departure warning and prevention | • | • | • |
| Weaving alert | • | • | • |
| Blind spot monitor | • | • | • |
| Rear cross traffic alert | • | • | • |
| Reverse camera | • | • | • |
| Parking proximity sensors x 4 front, 4 rear | - | • | • |
| Speed limiter | • | • | • |
| Hill hold control | | • | • |
| Hill descent control | - | - | • |
| Electronic Stability Programme (ESP®) | • | • | • |
| ABS with EBD and brake assist | • | • | • |
| Brake override system | • | • | • |
| 4-wheel disc brakes | • | • | • |
| Side impact beams | • | • | • |
| Collapsible steering column | • | • | • |
| Brake and clutch decoupling mechanism | • | • | • |
| Dual front SRS airbags | • | • | • |
| Driver and passenger side SRS airbags | • | • | • |
| Front and rear curtain SRS airbags | • | • | • |
| Driver's knee SRS airbag | • | • | • |
| Front ELR seatbelts with pretensioners and force limiters | • | • | • |
| Rear 3-point ELR seatbelts x 3 | • | • | • |
| ISOFIX child seat anchorages x 2 and tether anchorages x 3 | • | • | • |
| Child-proof rear door locks | • | • | • |
| Engine immobiliser | • | • | • |
| Deadlocks | • | • | • |
| Auto engine stop-start system | • | • | • |
| | | | |



REAR CROSS TRAFFIC ALERT

DIMENSIONS Overall length

Overall height

Ground clearance

Gross vehicle weight

Number of cylinders / valves

Piston displacement

Compression ratio

Maximum output

Fuel distribution

Fuel type

Bore x stroke

JX

Hybrid ISG (Integrated Starter Generator)

Fuel consumption* 2WD combined MT

(3P-WLTP conversion) 2WD combined AT

AWD AT

JX

JLX

Front

Luggage capacity Rear seats folded

Towing capacity Unbraked / braked

CO₂ emissions 2WD MT

(3P-WLTP conversion) 2WD AT

TRANSMISSION

CHASSIS

Brakes

Tyres

CAPACITIES

(VDA method)

Fuel tank capacity

Wheelbase

WEIGHTS Curb weight

ENGINE









2WD MODELS

1.185 1,230

1710-1770

6-speed Manual

6-stage Automatic

mm

min. kg

min. kg

cm3

kW

L/100 km

L/100 km L/100 km

g/km

g/km

g/km

4,175 1,775

1.610 2,500

1,535 1,505

185

5.2

K14D

48V

4 / 16

1,373

73.0 x 82.0

10 9.1

95@5,500 rpm 235@2,000-3,000 rpm

> Direct injection 95-98 RON

> > 5.0

5.6

6.0

112

125

136

Electric power assisted rack and pinion

Ventilated discs Solid discs

MacPherson strut and coil spring

Torsion beam and coil spring

215/55R17

710

375

47 600 / 1,500

AWD MODELS

1.780

6-stage Automatic





VITARA HYBRID JX



VITARA HYBRID JLX



COLOUR RANGE See suzuki.co.nz for current availability



Premium Silver 2

Black Pearl (A9G)

Bright Red 5 with

Cosmic Black Pearl







Metallic Ice Gravish



Atlantis Turquoise Pearl Black Pearl (A9L)



with Cosmic Black Pearl (DBH)



Cosmic Black Pearl

Savannah Ivory Metallic with Cosmic Black Pearl (A9N)





Litres

Litres







0

REVERSE

ESP® is a registered trademark of Daimler AG. Bluetooth® is a registered trademark of Bluetooth SIG, Inc. For more details including iPhone models compatible with Apple CarPlay, see: http://www.apple.com/ios/carplay. Apple, Apple CarPlay and iPhone are trademarks of Apple Inc., registered in the U.S. and other countries. Android Auto requires the Android Auto app from Google Play, and an Android compatible smartphone running Android* 5.0 Lollipop or higher: https://support.google.com/androidauto. Android and Android Auto are trademarks of Google LLC.

SUZUKI NEW ZEALAND LIMITED 1 HEADS ROAD, WHANGANUI. WWW.SUZUKI.CO.NZ

Standard and optional equipment available may vary from time to time. Some international models illustrated – please enquire at your Suzuki dealer for exact specifications. Suzuki New Zealand Ltd reserves the right to change, without notice, prices, colours, materials, equipment, specifications and models, and also to discontinue models. *Fuel consumption will vary due to factors such as vehicle condition, driving style and traffic conditions.



A little goes a looooong way

In a new Suzuki, your smile will be stuck on high beam as you zip around. You may even let out a giggle, or wave when you spot another.

Not only are Suzuki cars and SUVs fuel efficient – they are affordable, safe and sooooo much fun to drive. With our advanced small engine technology and innovative design, you'll get loads of value without compromising performance, and with Suzuki's longstanding commitment to fuel economy, a little really does go a long way.

So turn every journey into a joyride with Suzuki. Let us help you find the one that suits your lifestyle and needs, with an ownership experience second to none.

Supporting our community

We support those things Kiwis care about; the organisations and worthy causes making a difference to New Zealand lives. Suzuki is honoured to get behind these passionate people and fun events which make a difference in our community.

WHĀNAU ĀWHINA PLUNKET

Whānau Āwhina Plunket is Aotearoa's largest support service for the health and wellbeing of tamariki under-five and their whānau. They see around 85% of all newborn babies and provide free health and development checks, a 24/7 parenting helpline, and a range of local services. Support staff and nurses use a combination of Swift Hybrid and S-Cross vehicles for home visits and other business.

LEUKAEMIA & BLOOD CANCER NZ

With a vision to cure and a mission to care, this amazing organisation works tirelessly helping everyday Kiwis come to terms with leukaemia, lymphoma, myeloma and related blood conditions. Their frontline staff cover more than 50,000 kilometres in their brightly coloured Suzukis; providing patients, their family and friends with emotional and practical support.

AA DRIVING SCHOOL

With over 1.7 million members, the AA is New Zealand's largest automobile club. Their driving school is one of the most respected in the country and includes programmes for drivers of all levels. Thousands of kiwis have learnt to drive or improved their skills in the school's fleet of modified dual control Swifts. Swift's 5-star safety, agility and easy handling make it the perfect choice for learners.

MAKING DRIVERS SAFER

To help make our roads safer for everyone, Fleetcoach has developed a virtual driver training programme for employers to identify, train and upskill their staff. State-of-the-art interactive videos put drivers behind the wheel of a Suzuki, allowing them to identify driving hazards and improve their road safety skills online.
















REAL VALUE

Real Value isn't just about sharp pricing, it's about worry-free enjoyment of your new Suzuki and protecting its on-going value.

5 YEAR WARRANTY PACKAGE

A comprehensive 3 year/100,000 km new vehicle warranty. This covers your entire vehicle for the most important part of its lifecycle and includes a 2 year powertrain warranty extension for a total of 5 years worry-free motoring.

5 YEAR SUZUKI ASSIST

This is one of New Zealand's most comprehensive roadside assistance programmes. It has you covered all day, every day for 5 years from when you first buy your Suzuki – no matter how many kilometres you travel.

www.suzuki.co.nz



YEAR ROADSIDE ASSIST

